



The IQ Panel 2 Plus includes 7" HD Touchscreen, a built-in 5MP camera and features PowerG, with the most robust wireless sensor line available. The IQ Panel 2 Plus also includes Qolsys 2.4 software, with powerful features such as Live View, Live Answer, Bluetooth Touchless Disarming. 4G & Wi-Fi Dual Path Connectivity and more.

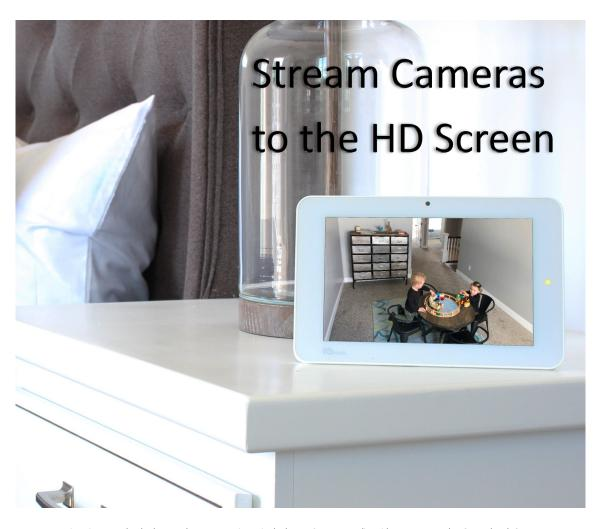






Up to 3 additional screens, fitted wherever you need them, with full functionality to control your system.

And when the panel isn't being used, it can be used as a digital photo frame, showing images of family, holidays or anything else that's special to you.



Live View completely changes the user experience in the home. Stream your live video cameras to the IQ Panel and IQ Remote with excellent resolution. Up to 40 camera's associated with the system will automatically appear, allowing you to easily select the desired video feed with a single touch, providing you with real-time visibility



to lock and unlock your door as well as arm and disarm your system.

## Bluetooth




When your panel is armed in "away" mode you simply need to come within range and it will disarm automatically. It's secure, encrypted, and individually authenticated, and you can add automation rules like "when system disarmed by authorized user, unlock the front door and turn on the porch light" making it so your home is unlocked and disarmed as you approach it and you didn't have to do a single thing to make that happen.

#### See who disarmed your

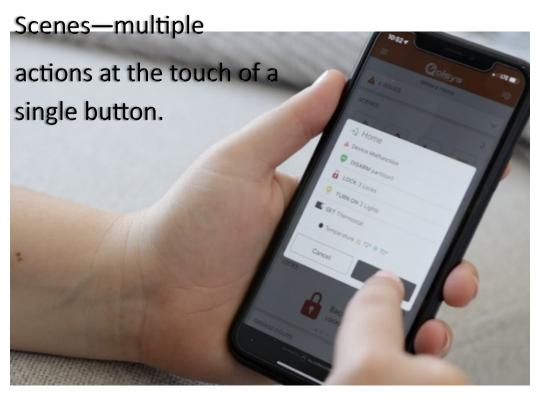


The IQ Panel has a 5MP camera built-in to the panel itself and is capable of capturing disarm photos and alarm videos. You can even receive these photos directly to your phone as a text message. Assign user codes to each member of your family and see when they get home with a picture texted right to your phone!

### Mobile app available



Even when you are not at home you are always connected to your IQ Panel with the Alarm.com app. Arm your system, adjust your thermostat, lock your door, view your cameras and receive notifications and alerts sent via email or text message.



Using the Alarm.com Interactive Services, create scenes that are applicable to your lifestyle and daily habits. Use smart, connected devices around your home to create an energy efficient, intelligent ecosystem. Create a scene that helps secure your home for bedtime. With a touch, you can lock your front door, turn on your porch lights, turn off your main living area lights and then arm your security system in "Stay" mode. When you wake up, activate the scene to turn on your coffee maker, turn on the lights in your room and adjust your thermostat. If you leave for work, create a scene to lock your front and back doors, turn off your lights, turn down your thermostat, close your garage and arm your security system in "Away" mode.



Using the Alarm.com app, create automation rules to help make your home smarter and more secure. Set rules specific to when you go further than 5 miles from your home, or when you come within 1 mile of your home. - Set automation rules such as "When I leave my home arm my system, lock my front door and adjust the thermostat" - Set other rules like "When I leave work adjust the thermostat"

# Security sensors



Security sensors using encrypted PowerG technology, featuring battery-saving adaptive strength signalling, and with up to 4x the range of legacy wireless sensors

**Vibration Sensor** 

## Life-safety sensors



Life Safety sensors also using encrypted PowerG technology.

Carbon Monoxide Detector

## Security cameras



See what's happening at your home in real time, no matter where you are. It's easy to check up on the kids, your pets, your valuables, and see what's actually happening in the event of an alarm.

And with Alarm.com's video analytics, your system can take different actions depending on whether it sees a person, a vehicle or an animal.

## Video Doorbell



See who's at the front door with the Alarm.com Wi-Fi Doorbell Camera. Two-way voice communication through the Alarm.com app lets you speak to visitors at the door, from anywhere. If you choose, unlock the door from that same screen in the app.

# **Smart Switch**



- Allows control to turn any plug On or Off remotely
- Plugs into any standard outlet
- -Works great for coffee makers or hair dryers
- Set automation rules such ask "Turn on at 6am" or "Turn off at 7pm"
- Acts as Z-Wave repeater

#### **Smart Thermostat**

- Remotely control your thermostat from anywhere using your smartphone
- Easily save money on your energy bills
- Adjusts itself automatically when you are not at home and resume the schedule when you return
- Seamlessly integrate with your IQ Panel using rules such as "If the front door is open longer than 5 minutes, adjust the thermostat"
- Create custom smarthome automation features like "Adjust the thermostat when I leave my house" or "Adjust my thermostat when I come home"
- Create scenes with your thermostat such as a "Sleep" scene and the IQ
  Panel will arm the system and adjust the thermostat.

## **Smart Door Locks**



The IQ Panel 2 supports Z-Wave door locks from Ultion. Creating custom rules powered by Alarm.com you can arm your panel, deactivate your thermostat, and turn off your lights, all by locking your door.

# **Smart Lighting**



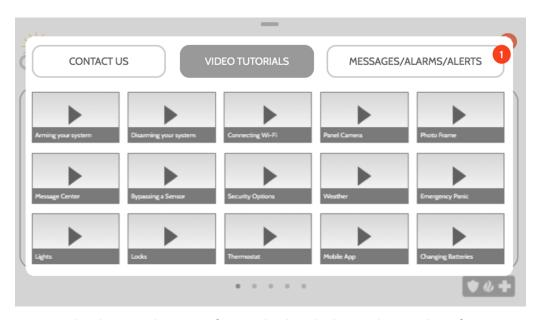
Z-Wave LED lighting allows you to save money. LED bulbs use less energy, and by creatiung automation rules, your Qolsys system can automatically turn off the lights when a room is unoccupied, and make sure that external lights are off when you go to bed.

# **Photo Frame**



When it's not busy protecting you and your family, and simplifying your life, the panel and remotes double up as a digital photo frame. Upload your choice of photos via SD Card and smile at your memories.

# Not sure how something works?



Qolsys has a wide range of tutorial videos built into the panel, so if you're unsure how to do something, search through these. If your questions aren't answered, then call our technical assistance team.

### Regular Software Updates



Remember, Qolsys started with a tablet, so the software is always changing, always improving, often based on client feedback. Updates are usually released twice or three times a year. Your panel tells you that an update is available, you tap the button, and your update is installed.

# Now it's up to you



What do you want Qolsys to do for your home, your family and you? Contact our advisors today.

T: 023 9266 0730 E: info@amberley-security.co.uk

